# **Electrical Characterisation of Model Membrane Interfaces** using Electrochemical Impedance Spectroscopy

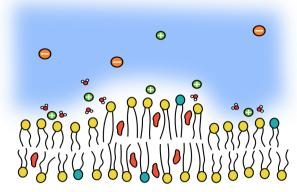
## Alex Newbold; Kislon Voïtchovsky

Durham University Physics Department, South Road, Durham, UK, DH1 3LE Corresponding author: alex.d.newbold@durham.ac.uk

# Durham University

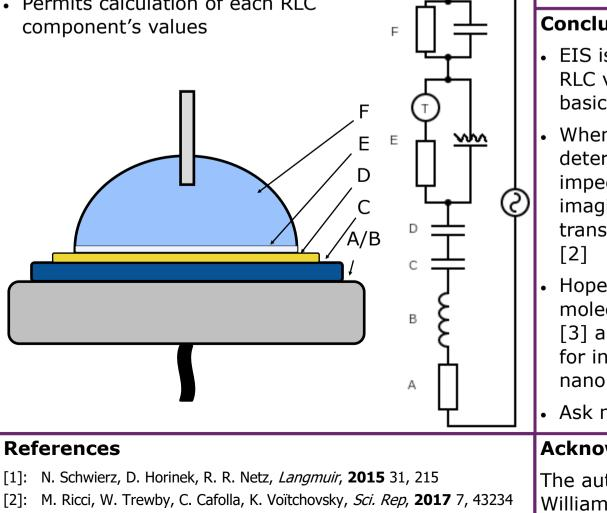
#### **Background and Motivation**

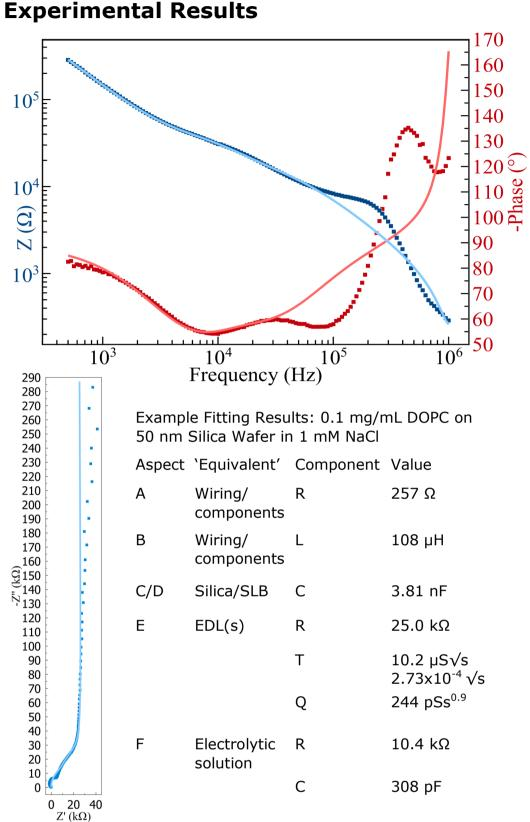
- Ionic interactions with cellular membranes are intrinsic to many biological processes and cell functionality
- Our understanding is limited by ion-specific hydration effects [1], difficulty modelling MD variables (e.g. pH) and mesoscale dynamics [2]
- Charge-transfer behaviour and transmembrane potentials in bio-mimetic environments especially hard to replicate
- Electrical characterisation of the interfaces desirable for direct SPM and interpretation



# Experimental Method

- Supported lipid bilayers (SLBs) on blocking electrodes in alkali-halide electrolytic concentrations ranging from 0.1-150 mM
- Electrochemical impedance spectroscopy allows for determining the electrical characteristics of various membrane-liquid interfaces
- Individual aspects of interface can be modelled as equivalent RLC components
- Varying-frequency AC field implemented across the system
- Impedance  $Z(\omega)$  determined for each component as a circuit
- Permits calculation of each RLC component's values





### **Conclusions and Future Work**

- EIS is a versatile method for determining the specific RLC values of certain characteristic systems following basic physics (phew!)
- When SLB RLC characteristics are confidently determined, next steps are to incorporate the impedance spectroscopy rig into our AFM to allow for

[3]: J. A. Olzmann P. Carvalho, Nat. Rev. Mol. Cell. Biol., 2019 20, 137-155

imaging of membrane-liquid interfaces under realistic transmembrane potentials with single-ion resolution

- Hopefully leads to improved understanding of molecular transport, disease signalling, oncogenesis [3] and thermomechanical behaviour of membranes for insight into new theoretical models and beyond nanometre and nanosecond MD
- Ask me about my LEGO AFM...

#### Acknowledgments

**EPSRC** The authors would like to thank Dr. William Trewby and Metrohm UK for their discussion and EPSRC for financial support.